


# -dataphysics-

### Tensiometry – an introduction

### Surface and interfacial tension

Surface tension acts to contract and minimise any liquid surface. If a surface is being enlarged by the formation of a liquid lamella, as a test body, such as a **Wilhelmy plate** or **Du Noüy ring**, is in contact with it, the surface tension exerts a tensile force that can be measured. Within a **tensiometer** this force is measured by a high precision weighing system and, hence, the **surface tension of the liquid** can be calculated.




Using a tensiometer, also the **interfacial tension** between two liquids can be measured with the help of a test body. Since tensiometry is based on force measurements it is – in contrast to the optical analysis of pendant drops – not necessary that one of the liquids is transparent or that the refractive index differs between the two liquids. Therefore, tensiometry is in many cases a handy alternative to the optical measurement of surface and interfacial tensions.

### Wetting phenomena

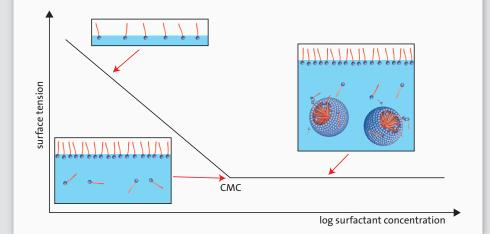
With tensiometry it is also possible to investigate the wetting of and **dynamic contact angles** on solid samples that are used as the test body. For this purpose the sample is dipped into a liquid with known surface tension and pulled back out again. In this case the weighing system detects

### Surfactants and CMC

Interfacially active compounds like **surfactants** consist of a hydrophilic and a hydrophobic part, hence they adsorb preferably at interfaces. There they reduce the surface or interfacial tension, respectively, which is essential for good washing performance or the stability of foams.



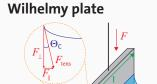
The amount of surfactant molecules that can be accommodated on a certain surface area is limited. The only possibility for 'excess' surfactant molecules to shield their hydrophobic parts from water is by forming micelles. The characteristic surfactant concentration that, when reached, initiates the formation of micelles is called "critical micelle concentration" (CMC). It can easily be determined with a measurement series that varies the surfactant concentration: below the CMC the surface tension decreases with increasing concentration because more and more surfactant molecules adsorb at the surface. Above the CMC. further added surfactant serves only to form micelles and the surface tension stays constant.



both the buoyancy of the body and the lamella weight. During evaluation the buoyancy contribution is removed from the data so that the **advancing angle** can be determined for the immersion and the **receding angle** for the withdrawal based on the Wilhelmy equation. In addition, the advancing contact angle of powders and fibre bundles can be determined by the **Washburn method**.

### Wide field of application

Other tensiometric methods, like the determination of **liquid or solid density**, utilise the measured buoyancy. DataPhysics offers specialised sample holder sets for this purpose. Other specific test bodies and accessory modules can be used in order to investigate **sedimentation and penetration properties**, **adhesion** or the **surface pressure**.



The **Wilhelmy plate method** is a well-established method for determining surface and interfacial tensions with a tensiometer. The method utilises a Wilhelmy plate as the test body. It is typically made of iridium–platinum and is a few centimetres in length and height. The plate is attached to the weighing system of the tensiometer and positioned at the liquid surface in such a way that a liquid lamella forms. The gravitational force of the lamella, which equals the perpendicular part of the tensile force caused by the surface tension, is measured. Together with the definition of the surface tension as tensile force per length of the contact line this yields the **Wilhelmy equation**:

$$\sigma = \frac{F_{\rm tens}}{L} = \frac{F_{\perp}}{L \cdot \cos \Theta_{\rm C}} = \frac{F_{\rm G}}{L \cdot \cos \Theta_{\rm C}}$$

### The DCAT models


The dynamic contact angle measuring devices and tensiometer of the **DCAT series** are universal measuring devices, that allow to investigate numerous surface and interfacial properties (see introduction to tensiometry).

Due to the compact and modular product design it is possible to find an individual and best suited combination of device model and accessories for any task.



Liquid temperature control unit TV 70

Highest precision and reproducibility of the measuring results is guaranteed by well-established measuring techniques and weighing technology. Due to state of the art electronic components all DCAT models offer an especially **fast and precise actuator**, an **automatic crash protection** and can be operated intuitively via the **TP 50 control panel**.



Determination of the surface tension using a DCAT 9 with Wilhelmy plate PT 11

### **DCAT 8 & DCAT 9**

The **DCAT 8/9** is the powerful **entry level model** for the weight-based measurement of surface and interfacial tension and the density of liquids and solids.

In order to **measure temperature dependant** properties the **DCAT 8T/9T** features an integrated digital thermometer and a liquid temperature control unit TV 70.

### **DCAT 15**

The **DCAT 15** enables additional measuring methods and hence can be used to determine dynamic contact angles, the surface energy of solids or sedimentation and penetration properties.

In addition the DCAT 15 can be extended with a **liquid dosing unit LDU 25** and can thus create sequential concentration series of, for example, surfactant solutions. Without manual user intervention the critical micelle concentration (CMC) can be determined software controlled in a series of experiments.



Determination of the critical micelle concentration with a DCAT 15 and LDU 25 with a syringe holder SH-LDU



LDU 25 with one syringe holder SH-LDU and one refill and rinse system RRS 25

### **DCAT 25**

The dynamic contact angle measuring device and tensiometer **DCAT 25** is the multifunctional **all-round instrument** of the DCAT series. The weighing system is even more precise than that of the DCAT 9 and 15 and hence offers highest accuracy for the determination of surface and interfacial tension. A **completely closed sample chamber** enables measurements under inert gas or ionised atmosphere as well as with controlled relative humidity.



Electrical temperature control unit TEC 250/DCAT with accessories

Due to the **longer travel distance** of the sample stage, an **electrical temperature control unit** can be mounted inside the DCAT 25 which makes measurements at temperatures of up to 250 °C possible.

Moreover the **Langmuir trough module** can be used to investigate the surface pressure and the interfacial rheology of monolayers.

The **upgrade video system** provides the opportunity to record video-sequences



DCAT 25 with Peltier temperature control unit TV 50-P, temperature controller TCU and TP 50 control panel


during force of adhesion measurements and to evaluate contact angle, contact area etc. in addition to the force.

The optional **TP 50 control panel with touch screen and precision control wheel** ensures an intuitive and fast device control even during complex measurements.

### DCAT 25SF

The **DCAT 25SF** incorporates a **weighing system of highest accuracy** with a resolution of 0.1  $\mu$ g which allows to measure even on single fibres.

As an ideal **single fibre tensiometer** the DCAT 25SF is not limited to this very special purpose due to the modular design of the product line (see available measuring methods).



Determination of the contact angle hysteresis on a fibre inside a DCAT 25SF with TP 50 control panel



Fibre on a single fibre holder FH 12

### Wide range of accessories

### Accessories for every task

The modular design of the DCAT models makes it possible to find the right accessory for even the most demanding measuring situation.

Standard test bodies like **Wilhelmy plates** and **Du Noüy rings** are available in different sizes and allow for interfacial and surface tension measurements in compliance to a multitude of national and international standards. For regular verification of the high performance weighing system, **reference weights** with **DAkkS<sup>1</sup> certificate** can be used.

For **density measurements** corresponding sample bodies and holders are available. Different holders enable dynamic contact

angle measurements on plates, films, fibre bundles, powders and even single fibres.

With a **Langmuir trough module** or an **upgrade video system** the application fields of a DCAT can be widened with mono layer investigations and adhesion measurements respectively.

Measurements at temperatures of -15 °C to 135 °C or at up to 250 °C are possible with different **temperature control units** and direct and intuitive control over all electrical device functions is ensured at all times with the **control panel TP 50**.



Control panel with touch-screen TP 50




Set of reference weights RWS



Single fibre holders FH 12 and FH 13



Sample vessels GS 70 and GS 50 with matching cover plates CP 70 and CP 50




Film holder FO 11 and plate holder PSH 11




Penetration probe PP 11 and sedimentation cone SC 11



Upgrade video system UpVideo DCAT



Non-magnetic version of the temperature control unit TV 70NM



Wilhelmy plates PT 9 and PT 11 and cylindrical plate PT 10



Holders for fibre bundles FH 11 and for powders PUR 11



Langmuir trough module LTMr



Density determination set for liquids DIS 11 and Du Noüy rings RG 11 and RG 10



Density determination sets for solids DSS 11 and DSS 12

### Innovative software

### Software for an efficient workflow

The newly developed, Windows® based, DCATS of tware is available in various independently usable modules, and is operable either traditionally, using mouse and keyboard, or on multi- touch notebooks/pads by finger or pen.

The **modern user interface** is multilingual (English, German, Chinese), highly customisable and offers every user an individual and ideally suited overview during measurements.

The **comprehensive integrated help function** includes explanations for the measurement procedures and used calculations and supports the user in setting up measurement parameters.

With previously created measurement templates "**1-click-measurements**" can be easily carried out and the **automatic storage** of every measurement ensures that no data is lost.

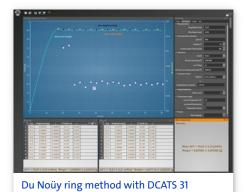
**Individually designed measurement reports** present all results in the best possible way.

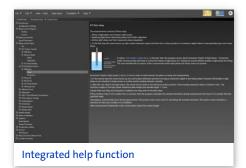
The DCATS is split into the following separately available modules:



#### DCATS 31 — surface/interfacial tension

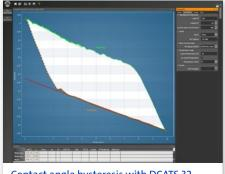
- determination of the static, time and temperature dependant surface and interfacial tension according to the Du Noüy ring, the Du Noüy padday and the Wilhelmy plate method
- Automatic ring corrections according to various methods





#### DCATS 32 — dynamic contact angle

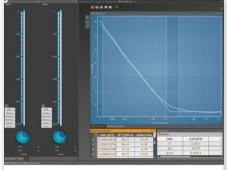
- determination of the dynamic contact angle of solids (e.g. plates, films, rods, fibres)
- sorption measurements on powders and fibre bundles
- determination of the average contact angle according to the modified and the extended Washburn method
- analysis of the surface energy of solids as well as its components according to nine different theories



Contact angle hysteresis with DCATS 32

### DCATS 33 — CMC

 automated determination of the critical micelle formation concentration (CMC) of surfactants, using the dosing unit LDU 25 for additive and subtractive dosing



CMC determination with DCATS 33

DCATS 34 — liquid densitydetermination of the density of liquids

### DCATS 35 — sedimentation/penetration

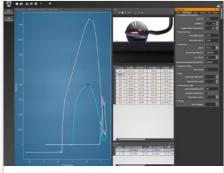
• determination of the sedimentation rate, yield forces, the penetration resistance and rate

#### DCATS 36 — solid density

• determination of the density of solids

#### DCATS 37 — adhesive force

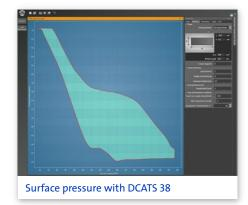
- measurement of force-distance diagrams during pressing on and pulling off of liquid drops for adhesion analysis
- image processing (contact angle, contact area, etc.) of video sequences correlated with the measurement (with optional UpVideo DCAT module)



Adhesive force measurement with DCATS 37

### DCATS 38 — surface pressure

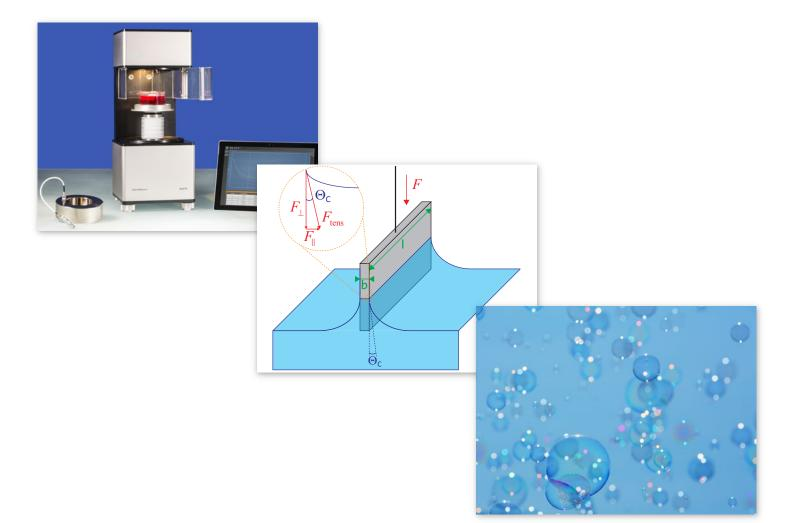
- determination of the surface pressure of a monolayer during its compression and relaxation in the Langmuir trough module LTM
- kinetic measurements under isobaric or isochoric conditions to analyse dynamic processes in a monolayer in the LTM
- interfacial rheological analysis of viscoelastic monolayers in the LTM



### Available measuring methods and technical data

	DCAT 8	8T	DCAT 9	9T	DCAT 15	DCAT 25	DCAT 25SF			
Weighing range resolution; accuracy measuring value rate [values/s]	up to 10	)	100 μg 22 100 μg; ± 10		up to 100	10 µg 210 g 10 µg; ± 20 µg	1 μg 10 g 0.1 μg; ± 3 μg up to 50			
Surface and interfacial tension [DCATS 31]	0		0		0	0	0			
measuring range resolution			± 0.01 mN,	/m	1 2000 mN/m	± 0.001 mN/m	± 0.0001 mN/m			
ring correction options	Huh-Mase	on, Zui			ns-Jordan, Lunkenhe					
Density determination liquid density [DCATS 34] solid density [DCATS 36] measuring range resolution	0		0		O O 0.001 2.50 g/cm <sup>3</sup> ± 0.0001 g/cm <sup>3</sup>	0	0 —			
<b>Dynamic contact angle</b> [DCATS 32] measuring range resolution					0	O 0 180° ± 0.01°	0			
Automated CMC determination [DCATS 33]	-		-		0	0	0			
Sedimentation and penetration [DCATS 35]	-		-		0	0	-			
Adhesion [DCATS 37] Upgrade video system UpVideo DCAT			_		0 —	0 0	_			
Surface pressure [DCATS 38]	_		—		-	0	0			
pH value measurement	0		0		0	0	0			
Sample stage traversing range traversing speed travel resolution	46 nm/s 6 i	motorised with automatic crash protection 80 mm 105 mm /s 6 mm/s 46 nm/s 12 mm/s 24 nm								
Temperature control via liquid circulator (-10 130 °C) via Peltier element (-15 135 °C) via electric heating chamber (RT250 °C) 2 x Pt100 inputs for -60 +450 °C ± 0.01 K		• 0 -		• 0 -	0 0 -		0 0 -			
Multilingual Software	English, German, French, Chinese									
Compliance with international standards	a comprehensive list can be found online: <u>www.dataphysics-instruments.com/standards/</u>									
TP 50 control panel	0		0		0	0	•			
Automatic stirrer	● (magnetic)		● (magnetic)		● (magnetic)	● (magnetic)	O (non-magnetic)			
Balance calibration	automatic internal and external with reference weights									
Dimensions (L [mm] x W [mm] x H [mm])	271 x 246 x 523		250 x 20		05 x 500	360 x 2	30 x 565			
Weight [kg]	16	17	14	15	15	23	24			
Power supply	100 240 VAC; 50 60 Hz; 70 W									

## **dataphysics**



For more information please contact us. We will find a tailor-made solution to your surface chemistry requirements and will be pleased to provide a quotation, obligation-free, for your instrument system.

DataPhysics Instruments GmbH • Raiffeisenstraße 34 • 70794 Filderstadt, Germany phone +49 (0)711 770556-0 • fax +49 (0)711 770556-99 sales@dataphysics-instruments.com • www.dataphysics-instruments.com

© Copyright by DataPhysics Instruments GmbH, Filderstadt. Technical information is subject to change. Errors and omissions excepted. dataphysics. is a registered trademark of DataPhysics Instruments GmbH D5/DCAT – 20-12 – 1.8/En Photos: Norbert Heil, Daniel Maier, Dreamstime. Artwork and Iayout: Daniel Maier

Your sales partne	er:		